

For Lease

1675 Pacific Ave

San Francisco, CA 94109

Strategic Location, Growing Neighborhood, Strong Demographics.

Craig Hansson

Mark Meier

415.710.7768

415.299.7042



STARBOARDCRE.COM 49 POWELL STREET, SAN FRANCISCO, CA 94102

BUILDING OVERVIEW

Building: 1675 Pacific Ave, San Francisco.

Size: Approx. 6000 sq. ft.

Type: Warehouse/Industrial

Rate: Negotiable Term: Negotiable


1675 Pacific Avenue is a prime stand-alone warehouse building located on a well-positioned corner of Pacific and Van Ness Avenue. This is a great opportunity to be located in a growing neighborhood with strong demographics.

HIGHLIGHTS

- Open layout with a large roll-up door
- Former Auto Shop
- Additional office space upstairs on the ground floor and mezzanine




BUILDING OVERVIEW



For Lease

AERIAL VIEW



For Lease

AGENTS



Craig Hansson

Vice President craig@starboardcre.com CELL: 415.710.7768 CA DRE #01841643

Call

View Profile




Mark Meier

Senior Leasing & Sales Associate mark@starboardcre.com CELL: 415.299.7042 BRE # 02047169

Call

View Profile





Unique Vision
We see what others miss

Local Market Leader

No one knows Northern California like we do Full-Service Firm

Locally based, and technology-forward, our brokers are highly qualified experts backed by a full-service, in-house support team who understand the intricacies of San Francisco real estate. Starboard CRE brings decades of brokerage experience representing over 600 million square feet of space with an aggregate lease value of over 10 billion and investments sold over 3 billion.



