

FOR MORE INFORMATION, CONTACT:

HANS HANSSON

hans@starboardnet.com 415.765.6901 | LIC #00872902 **CRAIG HANSSON**

craig@starboardnet.com 415.694.5367 | LIC #01841643



WORLDWIDE REAL ESTATE SERVICES

ENTREPRENEURIAL - LOCAL - INDEPENDENT

188 Shipley St. - San Francisco, CA 94107

Square Ft. 3,508 Square Feet - Ground & 2nd Floor


Rate: \$36/SF/Year; Industrial Gross

Term: 3 - 5 Years

Second floor open-plan space with one large private office/conference room. Great natural light throughout from large skylights, hardwood polished floors and kitchenette with modern cabinetry. Ground floor/garage parking, automatic garage door, space for 3 cars tandem parking or can be used for storage.

Building Description

- » Separate Entrance
- » Parking/ Industrial Work Area
- » Roll Up Door
- » 1 Bathroom on the Ground Floor, Two on 2nd Floor, one includes a shower
- » Private Office/Conference Room
- » Wood Flooring
- » Kitchenette





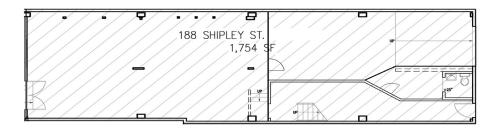





2ND FLOOR/OFFICE SPACE











FOR MORE INFORMATION, CONTACT:

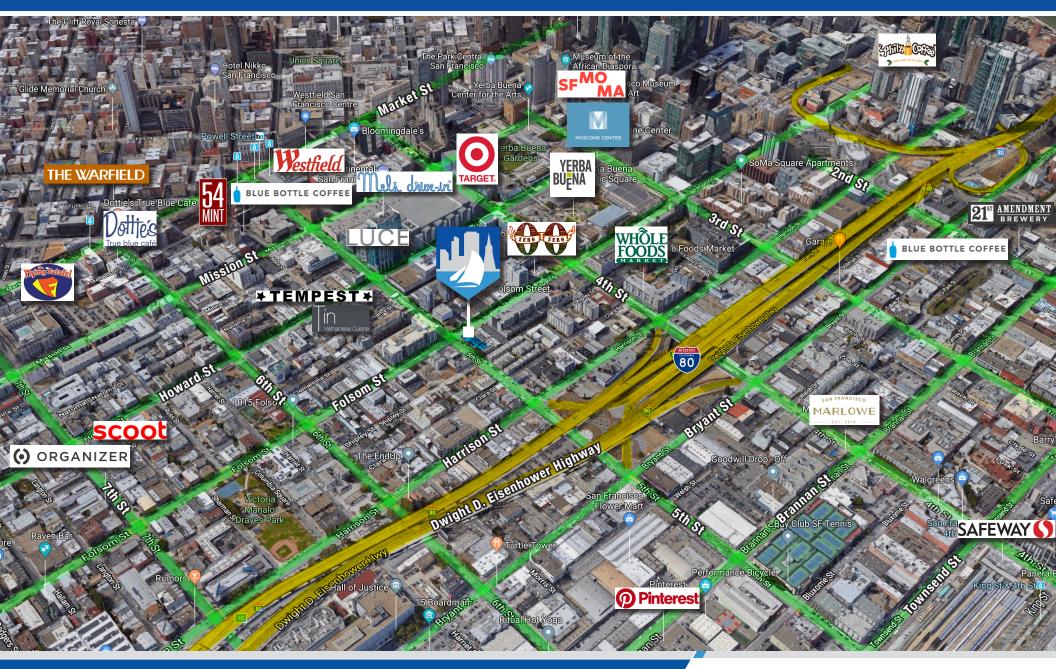
HANS HANSSON hans@starboardnet.com 415.765.6901 | LIC #00872902 CRAIG HANSSON craig@starboardnet.com 415.694.5367 | LIC #01841643





POINTS OF INTEREST

Plug + Play in SOMA



FOR MORE INFORMATION, **CONTACT:**

HANS HANSSON

hans@starboardnet.com 415.765.6901 | LIC #00872902 **CRAIG HANSSON**

craig@starboardnet.com 415.694.5367 | LIC #01841643



